## **E-SYSTEM ONE**



The stylish E-System ONE comes with a brilliant white fascia and a host of high-end features, including the energy saving 'Auto' function and an easy to use backlit display.







- / XTRATECH™ stainless steel heat exchanger
- / 'Auto' function technology
- / Comfort function
- / High efficiency pump
- / 1:7 modulation
- / Quiet operation starting at 49dB
- / Lightweight unit starting at 29kg
- / 2 year warranty
- / 'A' ErP rated for optimum energy efficiency
- / Large backlit display
- / Includes LPG conversion kit
- / Ariston NET compatible





### XtraTech™

stainless-steel heat exchanger



PERFORMANCE CERTIFIED BY TÜV RHEINLAND **GROUP** 

















ARISTON NET

ΙΤΔΙ ΙΔΝ

SYSTEM ΔΙΙΤΟ MANAGEMENT FUNCTION

FΔSY INSTALLATION

MAINTENANCE

200 200	<u> </u>	180	25
	745		745
132 667 665 & &		150 315 (Mod. 24) 385 (Mod. 30)	

#### **KEY**

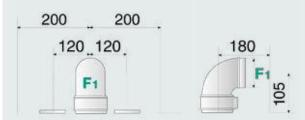
- A \ Central heating flow
- C \ Gas inlet
- D \ Domestic cold water inlet
- E \ Central heating return

TECHNICAL DATA		24	30
Efficiency			
ERP rating - heating/DHW	Rating	А	А
ERP data - seasonal space heating efficiency	%	93	94
ERP data - water heating energy efficiency	%	-	-
ERP data - noise level	dB	51	49
ERP data - tapping profile	-	-	-
SEDBUK rating	Band	А	Α
SAP efficiency 2005	%	90.1	90.3
SAP efficiency 2009/2012	%	89.5	89.5
Power & Performance			
DHW flow rate ΔT @ 35°C	l/min	-	_
Heat output max (CH)	kW	22	28
Heat output max (DHW)	kW	-	-
Min/Max heating temperature (high temp. range)	°C	35/82	35/82
Min/Max heating temperature (low temp. range)	°C	20/45	20/45
DHW temperature min/max	°C	-	-
Characteristics			
Minimum ambient temperature	°C	5	5
DHW minimum flow rate	l/min	-	-
DHW pressure - min/max	bar	-	-
Built-in expansion vessel capacity	1	8	8
Servicing clearances - top/front/bottom	mm	300/450/250	300/450/25
Servicing clearances - left/right	mm	5/5	5/5
Weight	kg	29.3	31.9
NOX	mg/kWh	53	51
Electrical Data			
Electrical supply	V/Hz	230/50	230/50
Protection grade of electrical system	IP	X5D	X5D
Product Codes		3301056	3301057

# **E-SYSTEM ONE**



#### Coaxial flue

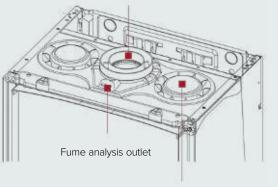


#### Maximum flue length:

Ø60/100: up to 8m (24) - 7m (30) Ø80/125: up to 33m (24) - 24m (30)

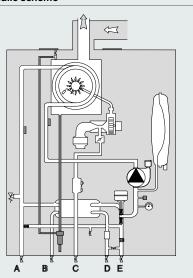
Twin flue configurations also possible

#### Coaxial manifold exhaust / intake



Air intake manifold for split exhaust systems

#### Hydraulic scheme



Please see installation manual for full details